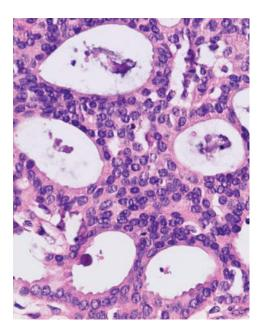


BREAST PATHOLOGY COURSE

Hospital del Mar, Barcelona 21 – 23/01/2015



VENUE & LECTURES

Aula Marull, IMIM. Hospital del Mar

PRACTICAL SESSIONS

Hospital del Mar Department of Pathology, Autonomous University of Barcelona, School of Medicine

COURSE DIRECTORS

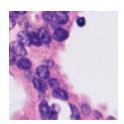
Francesc Alameda, M. D. Hospital del Mar, Barcelona, Spain

Belen LLoveras M. D. Hospital del Mar, Barcelona, Spain

Esther Oliva, M. D. Massachusetts General Hospital, Boston, USA

OFFICIAL LANGUAGE

English



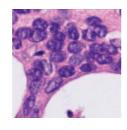
COURSE DESCRIPTION

The course is organized as a theoretical-practical review of relevant aspects of breast pathology.

The course is designed to be very interactive.

The faculty will give lectures, show typical morphologic entities and discuss how to approach specific issues in multiheaded microscopes (two 15 headed microscopes in 2 microscopes with projection screens), dividing the attendants into 4 different groups. The attendants will rotate through all the different settings, so everyone will have similar exposure to the invited faculty, cases and settings.

The course is limited to 90 individuals in order to accommodate everybody at the practical sessions. An option to attend only the lectures is also available with a lower registration fee and limited to 110 individuals plus.



FACULTY

Dr. Edi Brogi

Director of Breast
Pathology. Attending
Pathologist Memorial Sloan
Kettering Cancer Center.
Professor of Pathology and
Laboratory Medicine, Weill
Cornell Medical College,
New York.

Dr. Laura Collins

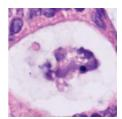
Associate Director, Division of Anatomic Pathology, Beth Israel Deaconess Medical Center. Associate Professor, Harvard Medical School, Boston.

Dr. Melinda Lerwill

Co-Director, Breast Pathology Service, Massachusetts General Hospital. Assistant Professor, Harvard Medical School, Boston.

Dr. Stuart Schnitt

Director, Division of Anatomic Pathology, Beth Israel Deaconess Medical Center. Professor of Pathology, Harvard Medical School, Boston.



TECHNICAL SECRETARIAT

A/A Maria Torrens
Aula Campus MAR
Parc de Salut MAR
Passeig Marítim 25-29
08003 Barcelona
mtorrens@
meetingpharma.com

REGISTRATION

Online registration should be made via the website: www.aulacampusmar.com

To access additional content, please visit the website of the event at:

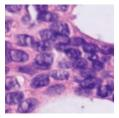
www.parcdesalutmar.cat/agenda

REGISTRATION FEE

With practical sessions Staff, 340 Euros Residents, 210 Euros

Without practical sessions Staff, 280 Euros Residents, 160 Euros

Coffee breaks in the morning and afternoon and lunch are included.



INFORMATION

Esther Oliva. M. D.

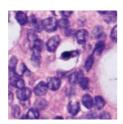
Pathology Department, Massachusetts General Hospital, Boston, MA, USA Phone: +1 617 724 8272 Fax: +1 617 726 5915 e-mail: eoliva@ partners.org

Francesc Alameda, M. D.

Pathology Department. Hospital del Mar, Barcelona, Spain Phone: +34 93 248 3919 Fax: +34 93 248 3131 e-mail: 86780@ parcdesalutmar.cat

Belen LLoveras. M. D.

Pathology Department,
Hospital del Mar,
Barcelona, Spain
Phone: +34 93 248 3632
Fax: +34 93 248 3131
e-mail: blloveras@
parcdesalutmar.cat



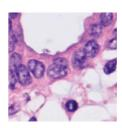
GUEST SPEAKERS

Dr. Jose Palacios

Head of Pathology Department, Hospital Universitario Ramón y Cajal, Madrid. Associate Professor of Pathology, Universidad de Alcalá, Madrid.

Dr. Joan Albanell

Head, Medical Oncology, Hospital del Mar. Cancer Research Program Director, IMIM. Professor of Oncology, Pompeu Fabra University.



SUGGESTED HOTELS

There are some hotels near the Hospital but they are very expensive. The suggested hotels are located in downtown Barcelona. The Hospital is very well connected to the downtown area via subway. You can check these hotels by internet

HOTEL ACTUAL

BCN URBAN GRAN DUCAT

HOTEL BALMES

HOTEL DIVENIE

CATALONIA PORTAL DE L'ÀNGEI

CATALONIA LA PEDRERA

HOTEL CATALUNYA

HOTEL CONSTANZA

H10 CATALUNYA PLAZA

HCC TABER

HOO IABER

HOTEL JAZZ BARCELONA

HOTEL MEDIUM MONEGAL

PROGRAM, WEDNESDAY, 21 JANUARY

08.45 h	Opening remarks	16.00–16.30 h	Coffee break
09.00–09.50 h	Fibroepithelial lesions Dr. M. Lerwill	16.30–17.15 h	Her2+ in Breast Cancer Dr. J. Albanell
09.50–10.40 h	Preinvasive lesions of the breast: WHO update Dr. S. Schnitt	17.15–18.45 h	PRACTICAL SESSIONS
10.40–11.10 h	Coffee Break		Joint Meeting with Catalan Society of Pathology
11.10–13.00 h	PRACTICAL SESSIONS		Update on breast core needle biopsy Dr. L. Collins
13.00–14.30 h	Lunch		
14.30–15.20 h	Papillary lesions Dr. L. Collins	PROGRAM, FRIDAY, 23 JANUARY	
15.20–16.10 h	Special types of breast cancer		

09.00-09.45 h

Molecular aspects in breast cancer Dr. J. Palacios

16.10-16.45 h

Dr. E. Brogi

Coffee break

16.45–18.15 h	PRACTICAL SESSIONS	09.45–10.35 h	Sentinel lymph nodes Dr. E Brogi
		10.35–11.00 h	Coffee Break
PROGRAM, THURSDAY, 22 JANUARY		11.00–11.45 h	Spindle cell lesions Dr. S. Schnitt
09.00–09.50 h	: DCIS	11.45–13.00 h	PRACTICAL SESSIONS
	Dr. Laura Collins	13.00–15.00 h	Lunch
09.50–10.40 h	LCIS and problematic in situ lesions Dr. S. Schnitt	15.00–15.50 h	Metastatic lesions to and from the breast Dr. M. Lerwill
10.40–11.15 h	Coffee Break	15.50–16.10 h	Coffee break
11.15–13.00 h	PRACTICAL SESSIONS	16.10–17.50 h	PRACTICAL SESSIONS
13.00–14.30 h	Lunch	18.00 h	COURSE CLOUSURE
14.30–15.10 h	Deceptive patterns of invasive breast cancer Dr. M. Lerwill		
15.10–16.00 h	Triple negative breast cancer Dr. E. Brogi		